

Certified Automotive Parts Association

Vehicle Test Fit Report

Report Number: VWGF15FR1/VTF B/20150224

Gordon Auto Body Parts Co., Ltd.

Mfr. Part Number: VWGF15FR1

New Part Approval (NPA) Vehicle Test Fit (VTF) B

Date(s) Performed: 2015 February 24

Performed by



Intertek - Grand Rapids, US

This report is for the exclusive use of Intertek's Client and is provided pursuant to the agreement between Intertek and its Client. Intertek's responsibility and liability are limited to the terms and conditions of the agreement. Intertek assumes no liability to any party, other than to the Client in accordance with the agreement, for any loss, expense or damage occasioned by the use of this report. Only the Client is authorized to permit copying or distribution of this report and then only in its entirety. Any use of the Intertek name or one of its marks for the sale or advertisement of the tested material, product or service must first be approved in writing by Intertek. The observations and test results in this report are relevant only to the sample tested. This report itself does not imply that the material, product, or service is or has ever been under an Intertek certification program.

2015 February 24 VWGF15FR1 Report Number: Manufacturer: Part Application: VWGF15FR1/VTF B/20150224 Gordon Auto Body Parts Co., Ltd. Volkswagen Golf Gen 7, 14-16

5G0821106A

Summary Page

Report Number: VWGF15FR1/VTF B/20150224 **Prepared By:** Brian Hilgendorf Tested By: Andy Chatel (Printed Name) VTF Witnessed: No S with Free in Reviewed By: Scott Jenkins (Printed Name) (Signature) **Date(s) Test Parts Received:** 2015 January 29 Date(s) of Test: 2015 February 24 **Date of Report Review:** 2015 March 04

Testing Laboratory Name: Intertek - Grand Rapids, US

Testing Location: 4700 Broadmoor SE, Suite 200, Kentwood, MI 49512

Participant Name and Address:

Gordon Auto Body Parts Co., Ltd., No. 48, Neixi Road, Luzhu District,, Taoyuan City, , Taiwan, 338

Test Specification Standard: CAPA Quality Standards Manual (QSM), Appendix J (June 2006)

2015 February 24 VWGF15FR1 Report Number: Manufacturer: Part Application: VWGF15FR1/VTF B/20150224 Gordon Auto Body Parts Co., Ltd. Volkswagen Golf Gen 7, 14-16

5G0821106A

Vehicle Test Fit Summary Page

TEST ITEM DESCRIPTION							
Manufacturer (Mfr.) Part I	Number:	VWGF15FR1					
Mfr. Part 1 Lot Number:	11/14A		Mfr. Part 2 Lot Number:	11/14A			
Car Company Service (C Part Number:	CS)	5G0821106	5G0821106A				
Part Type:		Fender R					
Part Application:		Volkswagen Golf Gen 7, 14-16					
Vehicle Used:		Volkswagen Golf, 15					
	R	ESULT SU	MMARY				
Overall Result:		Conformin	ıg				
Fit:		Conforming					
Appearance):	Conforming	9				
Status of Part Certification	n:	In-Process					

2015 February 24 VWGF15FR1 Report Number: Manufacturer: Part Application: VWGF15FR1/VTF B/20150224 Gordon Auto Body Parts Co., Ltd. Volkswagen Golf Gen 7, 14-16

5G0821106A

DIMENSIONAL (CHECKING FIXTURE) MASTER PART DESIGNATION

If Mfr. Part 1 and Mfr. Part 2 are both Conforming for Fit, and the CCS Part is Conforming for Fit, then the manufacturer may select any one of the three parts, based on "best fit" if applicable, to be sent to them for Dimensional (Checking Fixture) Master Part designation review.

If either Mfr. Part 1 or Mfr. Part 2 is Nonconforming for Fit, but the CCS Part is Conforming for Fit, then the CCS Part must be sent to the manufacturer as the Dimensional (Checking Fixture) Master Part.

TEST PART DISPOSITION					
CCS Part:	Pending Mfr. Advisement				
Mfr. Part 1:	Pending Mfr. Advisement				
Mfr. Part 2:	Pending Mfr. Advisement				

If manufacturer advisement regarding the disposition of the test parts is not provided by the witness when the VTF is performed, then the manufacturer has 15 business days from the date that the report is posted to provide advisement. After 15 business days, Intertek shall dispose of test parts.

NON-CAPA	NON-CAPA CERTIFIED PART PACKAGING IDENTIFICATION REQUIREMENTS					
Mfr. Part 1:	Conforming					
Mfr. Part 2:	Conforming					
Conforming:	Part packaging indicates the part is not CAPA Certified.					
Nonconforming:	Part packaging indicates the part is CAPA Certified.					
N/A:	Part did not come with packaging.					

4 of 13

TRF VTF B_101, Rev. 2014.1 Originator: Intertek - Grand Rapids
©2015CAPA

2015 February 24 VWGF15FR1

5G0821106A

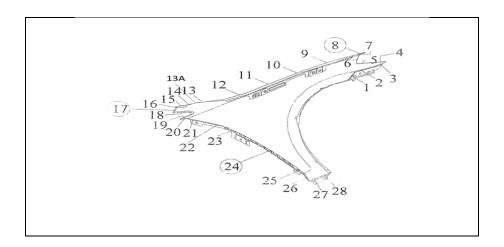
Report Number: Manufacturer: Part Application: VWGF15FR1/VTF B/20150224 Gordon Auto Body Parts Co., Ltd. Volkswagen Golf Gen 7, 14-16

Part Fit Results

CCS Part	Conforming
Mfr. Part 1	Conforming
Mfr. Part 2	Conforming

"Best Fit" Part for Dimensional (Checking Fixture) Master Part Designation Evaluation

No Best Fit difference between parts that were conforming for fit.



2015 February 24 VWGF15FR1

Report Number: Manufacturer: Part Application: VWGF15FR1/VTF B/20150224 Gordon Auto Body Parts Co., Ltd. Volkswagen Golf Gen 7, 14-16

5G0821106A

Vehicle Test Fit Dimensional Data (mm)

GAP							
	CCO Part	Mfr. Part 1	Mfr. Part 2	CCS Part			
1							
2							
3							
4							
5							
6							
7							
8	3.5	3.2	2.9	3.4			
9	3.5	3.1	3.1	3.2			
10	3.5	3.2	3.4	3.2			
11	3.2	3.2	3.7	2.8			
12	2.7	3.2	3.6	3.1			
13	2.6	3.0	3.6	3.7			
13A	4.3	3.4	3.8	3.8			
14							
15							
16	2.4	2.9	2.9	2.7			
17	2.5	2.3	2.7	3.2			
18							
19							
20	3.7	3.6	3.2	3.2			
21	3.8	4.1	3.6	3.6			
22	3.8	5.0	4.8	3.9			
23	3.8	4.8	4.8	4.0			
24	3.9	4.1	4.3	3.7			
25	3.9	3.5	4.2	3.1			

		GAP		
	CCO Part	Mfr. Part 1	Mfr. Part 2	CCS Part
26	3.8	3.5	4.2	3.2
27				
28				

/: Due to the fit of the test part against the adjacent part(s), a gap and/or flush measurement could not be taken at this point.

Car Company Original (CCO) Part: Car Company Service (CCS) Part:

Assembly part installed at the factory. Car company brand replacement part.

Manufacturer (MFR) Part:

Replacement part produced by a CAPA Participant that is in the CAPA

Certification process.

2015 February 24 VWGF15FR1

Report Number: Manufacturer: Part Application: VWGF15FR1/VTF B/20150224 Gordon Auto Body Parts Co., Ltd. Volkswagen Golf Gen 7, 14-16

5G0821106A

Vehicle Test Fit Dimensional Data (mm)

FLUSH							
	CCO Part	Mfr. Part 1	Mfr. Part 2	CCS Part			
1							
2							
3							
4							
5							
6							
7							
8	-0.5	-0.1	0.5	-1.1			
9	-0.5	0.2	0.3	-0.1			
10	-0.7	8.0	1.2	0.7			
11	-0.8	0.3	1.0	0.1			
12	0.2	0.2	0.4	-0.2			
13	-0.1	0.9	0.4	1.0			
13A	0.4	0.5	0.1	1.1			
14							
15							
16	0.0	1.3	0.3	0.2			
17	-0.3	0.5	-0.4	0.0			
18							
19							
20	0.1	0.4	1.2	0.1			
21	0.0	0.3	1.2	0.7			
22	0.5	1.2	1.7	1.2			
23	0.2	1.3	1.7	8.0			
24	8.0	1.5	8.0	1.1			
25	0.4	1.0	0.9	0.6			

	FLUSH								
	CCO Part			CCS Part					
26	-0.3	-0.2	-0.1	-0.1					
27									
28									

/: Due to the fit of the test part against the adjacent part(s), a gap and/or flush measurement could not be taken at this point.

Car Company Original (CCO) Part: Car Company Service (CCS) Part:

Assembly part installed at the factory. Car company brand replacement part.

Manufacturer (MFR) Part:

Replacement part produced by a CAPA Participant that is in the CAPA

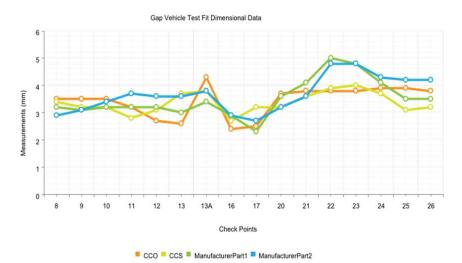
Certification process.

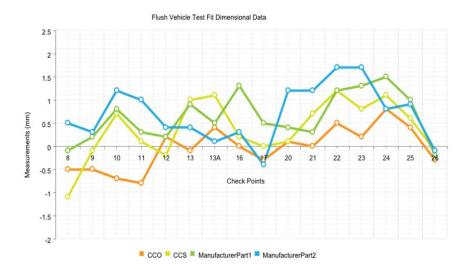
2015 February 24 VWGF15FR1

5G0821106A

Report Number: Manufacturer: Part Application: VWGF15FR1/VTF B/20150224 Gordon Auto Body Parts Co., Ltd. Volkswagen Golf Gen 7, 14-16

Vehicle Test Fit Dimensional Data Plot





2015 February 24 VWGF15FR1 Report Number: Manufacturer: Part Application: VWGF15FR1/VTF B/20150224 Gordon Auto Body Parts Co., Ltd. Volkswagen Golf Gen 7, 14-16

5G0821106A

Identification of Holes - Fender R

Are all necessary features identified on the Inspection Instructions?	Yes
---	-----

Primary Mounting Hole #9

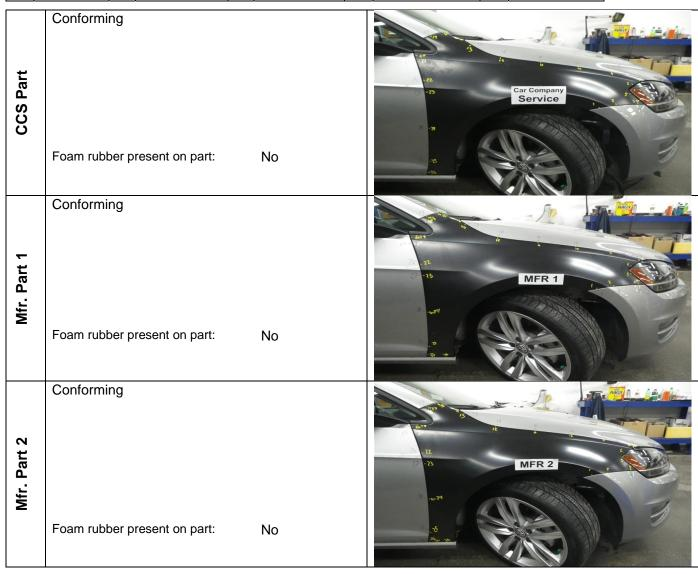
Secondary Mounting Hole #6

2015 February 24 VWGF15FR1 Report Number: Manufacturer: Part Application: VWGF15FR1/VTF B/20150224 Gordon Auto Body Parts Co., Ltd. Volkswagen Golf Gen 7, 14-16

5G0821106A

Part Appearance Inspection Results

	Appearance Conditions										
Α	Burrs	F	Ripples	К	Chips	Р	Dirt/Foreign Material	U	Rough Surface		Shipping Damage
В	Distortion	G	Rolled Edges	L	Dents	Q	Non-Uniform Coating Coverage	٧	Wet Mar	SD	(Specify type with letter code
С	Excess Material	Н	Tool Marks	М	Dings	R	Orange Peel	w	Adhesive (Describe below)		above or describe if Other)
D	Metal Folds	I	Waviness	N	Grind Marks	s	Pits	Х	Welds (Describe below)		
Е	Radius	J	Bumps	0	Scratches/ Gouges	Т	Rinse Residue	Υ	Other (Describe below)		



10 of 13

TRF VTF B_101, Rev. 2014.1

Originator:

Intertek - Grand Rapids ©2015CAPA

2015 February 24 VWGF15FR1

5G0821106A

Report Number: Manufacturer: Part Application: VWGF15FR1/VTF B/20150224 Gordon Auto Body Parts Co., Ltd. Volkswagen Golf Gen 7, 14-16

VTF Photos



2015 February 24 VWGF15FR1 Report Number: Manufacturer: Part Application: VWGF15FR1/VTF B/20150224 Gordon Auto Body Parts Co., Ltd. Volkswagen Golf Gen 7, 14-16

5G0821106A

CAPA QSM Appearance Inspection Criteria (101) – Rev 03/2008

10.2.1 General Appearance/Visual Non-Conformance Classifications

The following visual conditions will be considered <u>unacceptable</u>.

Visual Conditions	Definition
Burrs	Small pieces of metal with sharp edges that could lacerate the skin during handling. (Class A, B, C)
Distortion	Visible variations on the surface and formed edges such as bodylines, folds, or bends. Includes edge roughness, edge contour, edge consistency and edge radius. (Class A)
Excess Material	Edges not trimmed in the same manner as the OEM Master Part. Seen as "flash" on plastic parts or in cowl areas, fender folds at door lines, mounting flanges, and hood corners. (Class A, B, C)
Metal Folds	Edges not crimped in the same manner as those on the OEM Master Part. (Class B, C)
Radius	Rounded corners and trim line form inconsistent with those of the OEM Master Part. Corners lacking material creating a hole; sharp corners resulting from excess material or poor grinding operations. Opposite corners having differently shaped radii. (Class A, B, C)
Ripples	Visible variations on the part surface and formed edges such as bodylines, folds, or bends. Includes edge roughness, edge contour, edge consistency and edge radius. (Class A)
Rolled Edges	Upward bulge typically seen along the edge to the part or where metal forms a bodyline. Observed at hood edges, fender-to door -line, fender cowl area, and top fender-to-hood edge. (Class A)
Tool Marks	Cuts in the surface material that can be felt with the back of a fingernail. (Class A)
Waviness	Visible variations on the part surface and formed edges such as bodylines, folds, or bends. Includes edge roughness, edge contour, edge consistency and edge radius.

10.2.2 General Finish/Visual Non-Conformance Classifications

The following finish conditions will be considered unacceptable.

Finish Conditions	Definitions
Bumps	Localized depressions or protrusions that can be felt with the back of a fingernail. (Class A)
Chips	A small portion of missing primer or coating, usually caused by scraping or hitting the primer or coating surface, leaving bare metal. (Class A, B, C)
Dents	Localized depressions or protrusions that can be felt with the back of a fingernail. (Class A)
Dings	Localized depressions or protrusions in the metal or substrate that are visible after priming or coating. (Class A)
Grind Marks	Cuts in the surface material that can be felt with the back of a fingernail. (Class A)
Scratches / Gouges	Marks in the surface that can be felt with the back of a fingernail. (Class A, B, C)
EDP Finish Conditions	
Dirt / Foreign Material	Small particles in the EDP coat part surface that can be felt with the back of the fingernail. (Class A)
Non-Uniform Coating Coverage	Inconsistencies on the EDP coating such as blisters, missing or thin EDP, or drip marks due to hanging that can be felt with the back of the fingernail. (Class A)

12 of 13

TRF VTF B_101, Rev. 2014.1 Originator: Intertek - Grand Rapids

Date: Manufacturer Part #: 2015 February 24 VWGF15FR1 Report Number: Manufacturer: Part Application: VWGF15FR1/VTF B/20150224 Gordon Auto Body Parts Co., Ltd. Volkswagen Golf Gen 7, 14-16

Car Company Service (CCS) Part #:

5G0821106A

Orange Peel	Rippled or wavy EDP coating on the part surface that can be felt with the back of the fingernail. (Class A)
Pits	Small porous holes in the EDP coat on the part surface. (Class A, B, C)
Rinse Residue	Visually detected Streaking marks or discoloration left after the EDP process. (Class A)
Rough Surface	Inconsistencies on the surface that can be felt with the back of a fingernail. (Class A)
Wet Mar	Smeared EDP coat due to packaging prior to coat being fully dry or cured. (Class A, B, C)

10.2.3 General Performance Appearance/Visual Non-Conformance Classifications

The following performance will be considered <u>unacceptable</u>.

Performance Conditions	Definitions
Adhesive Performance Conditions	
Incorrect Placement	Adhesive that are not in correct placement may create distortion to the Class "A" surface (pull down).
Low Coverage	Adhesive that lack area coverage may pull apart.
Missing Adhesive	Adhesive areas that are not present but present on OEM master part.
Weld Performance Conditions	
Missing Welds	Welds that are not present but present on OEM Master.
Weld Burn	Welds that burn through or distort the Class "A" Surface.

13 of 13

TRF VTF B_101, Rev. 2014.1 Originator: Intertek - Grand Rapids
©2015CAPA